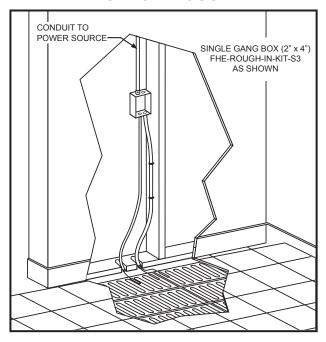
WIRING DIAGRAM

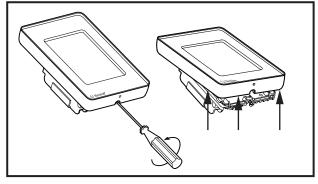


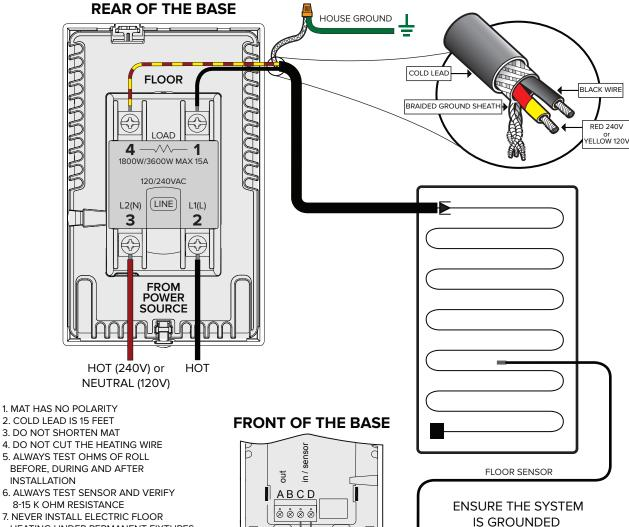
For 120V & 240V Twin Conductor TempZone with nJoy Wi-Fi (UWG5), nSpire Touch Wi-Fi (UWG4), nSpire Touch (UDG4), nHance (UDG), nTrust (UTN4), nJoin (USG)

ELECTRICAL ROUGH-IN



Faceplate Removal for UWG4 and **UDG4** models





- 1. MAT HAS NO POLARITY
- 2. COLD LEAD IS 15 FEET
- 3. DO NOT SHORTEN MAT
- 4. DO NOT CUT THE HEATING WIRE
- 5. ALWAYS TEST OHMS OF ROLL BEFORE, DURING AND AFTER INSTALLATION
- 6. ALWAYS TEST SENSOR AND VERIFY 8-15 K OHM RESISTANCE
- HEATING UNDER PERMANENT FIXTURES
- 8. THE INSTALLATION MUST COMPLY WITH ALL NATIONAL AND LOCAL ELECTRICAL AND BUILDING CODES, INCLUDING AUTHORITY HAVING JURISDICTION.